## easy.cover DOES NOT FIT DOES NOT EXIST WITH HERLITZ EASY.COVER





## easy.cover **CONVENIENT MULTI-PACK**

With the start of a new school term books have to be covered and protected every year. herlitz easy.cover offers the 1st flexible book cover that fits all established book formats with only one cover size. herlitz easy.cover is flexible in hight and width, fitting the established book formats incl. an atlas. Customers get themselves one of the convenient multi-packs and wrap their books in only 4 steps easily at home.



- Set of 5 robust book covers.
- Customizable in width and height for all established school book formats (max. 335 x 540 mm).
- · No gluing onto the book.
- 24 red corner protections.
- 5 name labels.
- With instruction manual and QR-Code to instruction video.











See the instruction video here.





- 5 flexible book covers with accessories kit rolled in useful transport and storage folding box.
- Space-saving, all-season shelf-placement possible.
- With order of 16 folding boxes delivery in 4C printed ready-for-sale carton.



5 flexible book covers with accessories kit – flat in polybag.

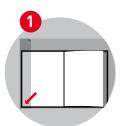


ready-for-sale carton (w x h x d): 21,5 x 37 x 21,5 cm

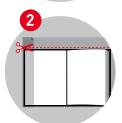
Art. no.	EAN	Art. description	UV/sub pac	NK/outer carton
book cover easy.cover, flexible width and adjustable height for all common book formats (max. 335 x 540 mm)				
50014743	4 008110 561219	book cover easy.cover, set of 5 pcs. book covers, flexible width and adjustable height for all common book formats (max. 335 x 540 mm), strong PP foil, 5 sets each of 4 red corner protections + 1 set additional, 5 name labels, with instruction manual and QR-Code to instruction video, rolled in folding box	1pac	16 pac
50014750	4 008110 561226	book cover easy.cover, set of 5 pcs. book covers, flexible width and adjustable height for all common book formats (max. 335 x 540 mm), strong PP foil, 5 sets each of 4 red corner protections + 1 set additional, 5 name labels, with instruction manual and QR-Code to instruction video, flat in polybag	10 pac	10 pac



## easy.cover TO THE PERFECT BOOK COVER IN 4 STEPS



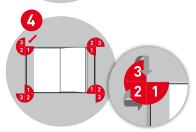
Place book into the premade loop.



Mark the book's height with a pencil along the upper edge. Then cut it. Tip: take the book out of the cover while cutting.



Place open end of the cover around the back cover, fold the resulting loop smoothly, while book is shut.



Place the corner guards on all four corners. Tip: take the book out of the cover first. Place name label wherever you wish.



DONE!



See the instruction video here.

 $01 | 2018 \cdot \text{All images}$  are similar. Misprints and errors excepted.

